## **Macclesfield North**

Future demand for early years childcare places and out of school childcare places will in all probability be met by existing provision over the five years - moving toward 2027. However this sufficiency situation will require monitoring.

Existing providers may need to prepare for an increase in demand.

## **Summary Conclusion**

Theme	Status	Supporting Evidence				
Is there an estimated additional forthcoming demand – up to 2027 – for 0-4 years early years childcare places in the Macclesfield North Schools Planning Area?	Yes	Local Authority calculations indicate that 6 new early years childcare place for 0-4 years would be required to maintain the 2022 sufficiency ratio.				
Is there an estimated additional forthcoming demand – up to 2027 – for 0-4 years out of school childcare places in the Macclesfield North Schools Planning Area?	Yes	Local Authority calculations indicate that 18 new out of school childcare place (including actual school-based) for 5-11 year olds would be required to maintain the 2022 sufficiency ratio.				
Are there any childcare providers with an evident intention (in summer 2022) to expand located in the Macclesfield North Planning		Type of ProviderPercentage of providers with intention to increase capacityCombined number of additional places				
Area?	No	Early YearsChildcare8%Provider/SettingOut of School				
		Childcare 0 n/a   Provider     Registered				
		Childminder 0 n/a				
In terms of occupancy, what is there a greater incidence of?		None of the relevant providers stated that they had seen a waiting increase in size				
a) Waiting Lists b) Vacancies	Waiting Lists/	since summer 2021 None of the relevant providers stated that they had seen a waiting list decrease in size since				
among childcare providers located in the Macclesfield North Planning Area in summer 2022?	Vacancies	summer 2021				
Is sustainability of existing childcare providers a risk factor in the Macclesfield North Schools Planning Area as of summer 2022. (with 'risk' being denoted as greater than 30% of childcare providers stating they had sustainability concerns in summer 2022).	Yes	33% of early years childcare providers/settings situated in the <b>Macclesfield North</b> Schools Planning Area stated that they were experiencing <b>ongoing</b> sustainability issues as a result of COVID-19 – and repeated themes were: Recruitment of staff creating sustainability challenges				
Are there any evident plans by the Local Authority to develop new school places in the Macclesfield North Schools Planning Area – as of summer 2022?		Νο				

The Macclesfield North Schools Planning Area is located in the north east area of the Cheshire East locality.

There are seven new housing developments planned for construction and eventual occupation up to 2027, which will yield approximately 577 new dwellings within the Macclesfield North locality. Source: Cheshire East Council 2022

#### Table 1 - resident number of children/young people and the potential additional population up to 2027 created by new housing developments Source: Office of National Statistics 2021

Relevant School Planning Area wards = Broken Cross and Upton Ward Macclesfield East Macclesfield Macclesfield Macclesfield Tytherington	Number of resident children/young people in Schools Planning Area in 2020	The <u>ONS</u> 2021 forecast percentage increase in cohort population by 2027	Potential future <u>additional</u> population by 2027 for Schools Planning Area - by school cohort - when the new forthcoming 577 dwellings are factored-in – aligned to Cheshire East Council new yield formulas: For 0-4 years = 13 children per 100 dwelling For 5-11 years = 19 children per 100 dwelling For 12-18 years = 15 children por 100 dwelling		population by 2027 for Schools Planning Area - by school cohort - when the new forthcoming 577 dwellings are factored-in – aligned to Cheshire East Council new yield formulas: For 0-4 years = 13 children per 100 dwelling For 5-11 years = 19 children per 100 dwelling		Estimated population at 2027 (ONS forecast + yield from new dwellings)	Population increase / decrease 2020 to 2027
0-4 years	738	No change	For:	+75	1,351	+18		
3-4 years	595	-6.9%	0-4 years	+75	1,351	(+1.3%)		
Total 0-4 years	1,333		L	I.		•		
5-7 years	857	-5.8%	For:	+109	2,186	+59		
8-11 years	1,270	No change	5-11 years	+103	2,100	(+2.7%)		
Total 5-11 years	2,127		•	-	•			
12-18 years	2,127	+5%	For: 12-18 years	+86	2,319	+192 (+9%)		
Total 0-18 years	5,587	<0.5%		+270	5,856	+269 (+4.8%)		

## Supply and Provision dynamics

Providers located in the Macclesfield North Schools Planning Area

The following early years childcare settings/providers are located in the Schools Planning Area

- Hurdsfield Community Primary School
- Beech Hall
- Whirley Pre-School Group
- Jasmine Park Pre-School
- Bollinbrook Pre-School
- Rainow Pre-School
- St Alban's Pre-School
- Greenhills Pre-School
- Puss Bank School Nursery

- Upton Priory School Nursery
- Bollinbrook CofE Primary School
- The Kings School

These twelve providers account for a combined total of 375 registered places.

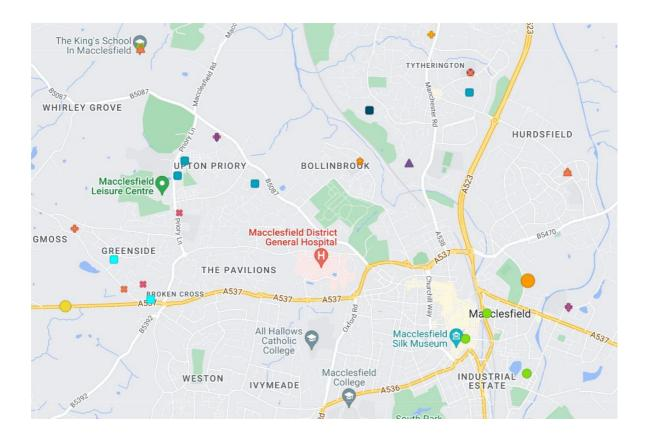
The following out of school childcare providers are located in the Schools Planning Area

- The Kings School Out of School Childcare
- The Zoo and Lion's Den
- Puss Bank Primary School After School Club, Breakfast Club and Holiday Playscheme
- Hurdsfield Community Primary School Breakfast Club
- Marlborough Primary School After School Club, Breakfast Club and Holiday Playscheme
- Rainow Primary School After School Club and Breakfast Club
- Upton Priory School After School Club and Breakfast Club
- Whirley Primary School After School Club and Breakfast Club

These eight providers account for a combined total of 612 registered places.

Additionally, eight **registered childminders** are resident in the Schools Planning Area and they are accounting for a combined total of 65 registered places.

Image A below indicates the location and relative size of forthcoming new housing developments in relation to the current provision of early years and childcare situated in this geographical area



# Key – childcare types and size / approved and under construction new housing developments and size

Academy Nursery	$\bigcirc$	0-20 places	Denotes development	Development Size	Denotes development	Development Size
Day Nursery	Ð	21-30 places		0-99 new		200-499 new
Maintained or Independent School	$\triangle$	31-40 places		dwellings		dwellings
Out of School Club	- ¢	41-50 places		100-199 new		500 new dwellings +
Pre-School Playgroup	\$	51-75 places		dwellings		
State Funded Nursery	$\diamond$	76-100 places				
	_	101-200 places				
Childminder						
		0-5 places				
		6-10 places				
		11-15 places				

Feedback from a summer 2022 consultation with early years and childcare providers that are situated in the Schools Planning Area is outlined below on pages 5-12.

## Occupancy Dynamics in summer 2022

#### Table 2 - the incidence of: (a) waiting lists and (b) vacant places at Macclesfield North Schools Planning Area-based providers in summer 2022

Type of Provider	Percentage stating they had a waiting list in summer 2022	Percentage stating they had vacant places in summer 2022
Early Years Childcare Provider/Setting	0	50%
Out of School Childcare Provider	n/a	100%
Registered Childminder	17%	0

- 0 of all relevant providers stated that they had seen a waiting list decrease in size since summer 2021 and...
- 0 of all relevant providers stated that they had seen a waiting increase in size since summer 2021
- For Macclesfield North Schools Planning Area-based early years childcare providers/settings, the age group that accounted for the highest incidence of vacant places was 1 years, followed in frequency by 2 years

Ultimately, aligned to the period: May 2021 - May 2022:

- 33% of Macclesfield North Schools Planning Area-based childcare providers stated: Our occupancy has *decreased*
- 29% of Macclesfield North Schools Planning Area-based childcare providers stated: Our occupancy has *increased*

#### Fees

<u>Table 3 - average fees charged by Macclesfield North Schools Planning Area-based</u> <u>childcare providers/settings</u>

Type of Provider	Average hourly fee	Average sessional fee
Early Years Childcare Provider/Setting	£5.26	
After School Club		£10.50
Registered Childminder	£4.64	

#### Hours

# Table 4 - average opening and closing times for childcare providers located in the Macclesfield North Planning Area

Type of Provider	Average opening/start time	Average close/finish time
Early Years Childcare Provider/Setting	08:32	15:09
After School Club	15:10	17:15
Registered Childminder	07:39	17:20

## Demand

Table 5 presents:

- (a) an indication of the existing level of sufficiency in the Macclesfield North Schools Planning Area-based aligned to the three types of formal childcare provision:
  1/ early years childcare settings; 2/ registered childminders and; 3/ out of school childcare providers
- (b) an indication about the extent to which forthcoming new housing developments (see Table 1) will alter the sufficiency landscape once all planned developments and new houses are constructed and occupied

<u>Table 5 - assessment of how new housing developments will change numbers of resident</u> <u>children and potential demand for childcare</u>

Age Cohort	Existing number of childcare places in t Schools Planning A summer 2022		Population of cohort wards in locality in 2022	Childcare places available per child	Estimated population 2027	Estimated demand for places 2027
0-4 years	Number of places with: (a) Early years childcare providers (b) Registered	375	1,333	For early years childcare providers = 0.281	1,351	380 (+5)
	childminders	65	For registered childminders =			66 (+1)
	Total Reg. Supply	440		0.0487		446 (+6)
5-11 years	Number of places with: (a) Out of school childcare providers	612	2,127	For out of school childcare providers = 0.288	2,186	628 (+16)
	(b) Registered childminders	65		For registered childminders =		67 (+2)
	Total Reg. Supply	677		0.03		695 (+18)

Table 5 indicates that 24 new childcare places may be required by 2027:

- 6 new early years childcare places for 0-4 years would be required to maintain the 2022 sufficiency ratio.
- 18 new out of school childcare places for 5-11 year olds would be required to maintain the 2022 sufficiency ratio.

However, it can be noted in Table 6 below that, as part of the response to the summer 2022 CSA structured interviews with childcare providers, 9% of early years childcare providers/settings that are located in the Macclesfield North Schools Planning Area stated an intention to develop new provision in the forthcoming two years - which was a combined

## OFFICIAL

total of 19 new places.

Table 6 - incidence of Macclesfield North Schools Planning Area-based childcare providers having plans/intentions to increase their capacity over the forthcoming two years

Type of Provider	Percentage of providers with intention to increase capacity	Combined number of additional places
Early Years Childcare Provider/Setting	9%	19
Out of School Childcare Provider	0	n/a
Registered Childminder	0	n/a

## Funded Childcare

Table 7 - Dynamics of provision in the Macclesfield North Schools Planning Area in summer 2022 as outlined by *responding* settings/childminders

Type of <b>Responding</b> Provider	Number of free entitlement for 2 year olds offered in Schools Planning Area	Evident number of vacant places in summer 2022	Number of universal 15 hours free entitlement for 3&4 year olds offered in Planning Area	Evident number of vacant place in summer 2022	Number of 30 hours childcare offer places for 3&4 year olds offered in Planning Area	Evident number of vacant place in summer 2022
Early Years Childcare Provider/Settings	27	3	123	13	198	16
Registered Childminders	4	0	4	0	4	0

Table 8 - assessments of how much higher or lower each type of relevant provider envisaged the demand for 15 hours free entitlement for 3&4 year old places would be, in summer 2023

Type of Provider	% stating significantly higher	% stating higher – but not significantly	% stating About the Same	% stating lower – but not significantly	% stating significantly lower	% stating Don't Know
Early Years Childcare Provider/Settings	0	25%	50%	25%	0	0
Registered Childminders	0	0	50%	0	50%	0

<u>Table 9 - assessments of how much higher or lower each type of relevant provider</u> envisaged the demand for free entitlement for 2 year old places would be, in summer 2023

Type of Provider	% stating significantly higher	% stating higher – but not significantly	% stating About the Same	% stating lower – but not significantly	% stating significantly lower	% stating Don't Know
Early Years Childcare Provider/Settings	0	17%	83%	0	0	0
Registered Childminders	0	0	25%	0	75%	0

Table 10 - assessments of how much higher or lower each type of relevant provider envisaged the demand for 30 hours childcare places would be, in summer 2023

Type of Provider	% stating significantly higher	% stating higher – but not significantly	% stating About the Same	% stating lower – but not significantly	% stating significantly lower	% stating Don't Know
Early Years Childcare Provider/Settings	0	27%	73%	0	0	0
Registered Childminders	0	0	50%	0	50%	0

## Workforce, Recruitment and Retention

#### <u>Table 11 - fundamental workforce details among setting-based providers in the Macclesfield</u> <u>North Schools Planning Area in summer 2022</u>

Type of Provider	Average number of staff employed at settings in the Macclesfield North Planning Area	Percentage of settings stating that they had staff leave in the past 12 months	Percentage of settings stating that they were currently experiencing problems with recruitment and/or retention	Percentage of settings stating that they had training needs or gaps
Early Years Childcare Provider/Setting	7	58%	42%	8%
Out of School Childcare Provider	5	17%	17%	17%

Repeated stated reasons for staff leaving settings included:

- Staff deciding to work in a different sector
- Wanted a role with lower hours
- Wanted a role with more pay
- Wanted a role with "less stress"

Stated posts/positions that evidently were aligned to recruitment or retention challenges/difficulties *included*:

- Qualified to Level 3
- Bank staff

Stated training gaps/needs were:

- Behaviour Management
- Training that is ideally free of charge

0 registered childminders stated that they had a training gap/need.

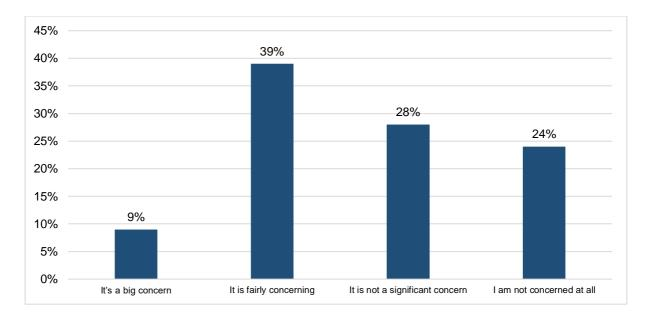


Image B - level of concern that setting-based childcare providers had about the theme of workforce recruitment and retention, including for the forthcoming period: summer 2022 – summer 2023

## Sustainability

42% of early years childcare providers/settings situated in the Macclesfield North Schools Planning Area stated that they were experiencing **ongoing** sustainability issues as a result of COVID-19 – and repeated themes were:

- 1. Recruitment of staff creating sustainability challenges
- 2. Concerns about business finances

33% of out of school childcare providers situated in the Macclesfield North Schools Planning Area stated that they were experiencing ongoing sustainability issues as a result of COVID-19 – most recurrently aligned to the issues of staff recruitment.

83% of registered childminders situated in the Macclesfield North Schools Planning Area stated that they were experiencing ongoing sustainability issues as a result of COVID-19 – and the one repeated theme was: concern about their childminding business finances (including in relation to occupancy).

Image C - how parents/families were continuing to feel in terms of their child(ren) (re)attending childcare, according to Macclesfield North Schools Planning Area-based childcare providers

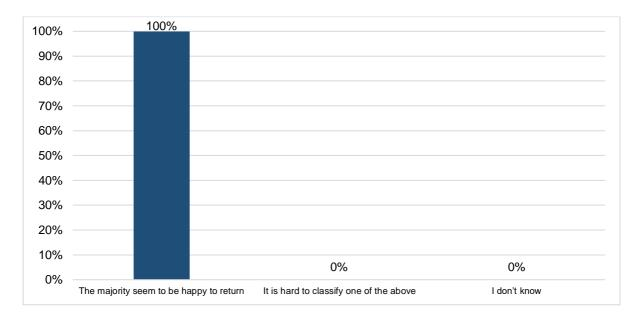
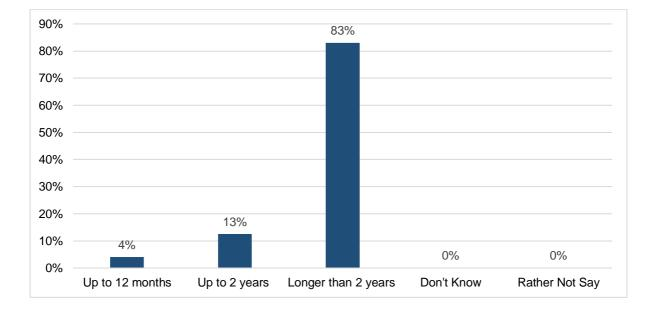


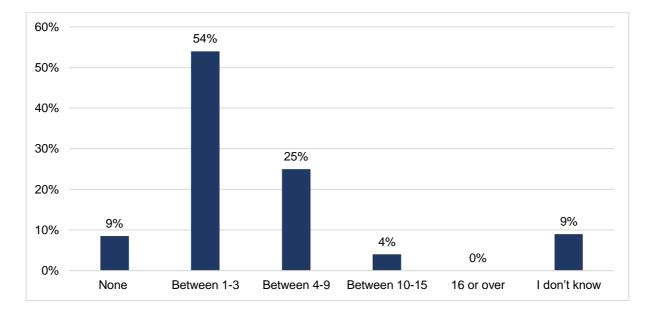
Image D - length of time childcare providers stated that they expected to be providing childcare for



## SEND

72% of setting-based early years childcare and out of school childcare providers stated that they had at least one team member with a SEND-themed qualification. Repeated examples of qualifications stated were:

- A trained SENCO
- Staff member(s) (and teaching assistants) with general SEND qualifications



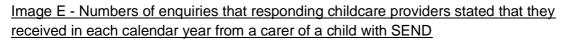
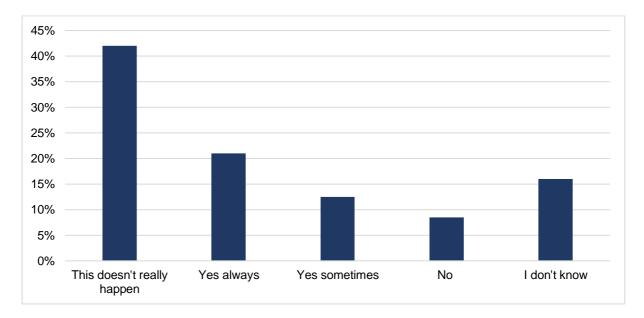


Image F - frequency with which childcare providers stated that they refer a family to another childcare provider if they cannot not take a SEND child for any reason



66% of Macclesfield North Schools Planning Area-based early years childcare settings/providers and out of school childcare providers stated that they were still noticing some ongoing effects of COVID-19 on the development, behavior or demeanor of certain children.

Correspondingly, 33% of Macclesfield North Planning Area-based registered childminders stated that they were still noticing some ongoing effects of COVID-19 on the development, behavior or demeanor of certain children.

OFFICIAL

Ultimately, all setting-based (early years and out of school) childcare providers were requested to state, on a scale of 1 - 10, how <u>confident</u> they thought they were as a whole setting in supporting children/young people with SEND:

The average rating provided by early years childcare providers/setting was 7.7/10 – and thus it can be assumed that approximately 77% of early years childcare providers/settings are accessible to children with SEND in the Macclesfield North Schools Planning Area.

The average rating provided by out of school childcare providers/setting was 7.5/10 – and thus it can be assumed that approximately 75% of all out of school providers are accessible to children with SEND in the Macclesfield North Schools Planning Area.

Additionally, the average rating provided by registered childminders was 7.2/10 – and thus it can be assumed that approximately 72% of childminders are accessible to children with SEND in the Macclesfield North Schools Planning Area.

## **Role of Cheshire East Council**

Finally, all childcare providers were invited to state the types of further and continued support that they would appreciate from the local authority. The most frequent requests were:

- 1. Support with sourcing training which is now (like pre-COVID) face-to-face
- 2. Facilitation of a forum/networking event with other providers

# Perspective of Parents and Carers resident in the Macclesfield North Schools Planning Area

#### Background of respondents

10% of the respondents to the summer 2022 Cheshire East Council Childcare Parental Demand survey were resident in the Macclesfield North Schools Planning Area.

All responding parents and carers across all of the Schools Planning Areas were invited to state what term best described their current circumstances aligned to their **employment status**. The most frequent stated circumstance of responding parents was in full-time employment/self-employment (30 hours + per week) (43%), followed in frequency by part-time employment/self-employment (less than 30 hours per week) (17%).

All responding parents and carers responding from the Macclesfield North Schools Planning Area were invited to state their annual family income bracket (before tax).

Annual household income	Percentage of relevant responding Macclesfield North locality parents/carers	Most frequently stated type of formal childcare accessed during term-time
Up to £16,190	0	n/a
£16,190 - £29,999	12.5%	After School Club
£30,000 - £54,999	14%	Day Nursery
£55,000 - £99,999	26%	After School Club
£100,000 or above	12.5%	After School Club
l don't know	6%	Pre-School/Playgroup
I would rather not say	6%	After School Club
Did not say	23%	Holiday Playscheme

Table 12 - Incidence of gross household income per year (before deductions/tax)
---

#### Feedback from carers of children and young people with SEND

30% of responding parents, i.e. carers, who were resident in the Macclesfield North Schools Planning Area stated that they were caring for/raising at least one child with SEND or a long-term illness.

The most frequent SEND type stated was Autistic Spectrum Condition followed in frequency by Social Emotional and Mental Health Needs.

These relevant respondents were invited to describe any particular issue(s) they have experienced as a carer of a child with SEND in accessing childcare – and the most frequent was: Staff are not appropriately trained/qualified to support children with SEND (stated by 41% of carers).

#### Usage of Formal and Informal Childcare

# Table 13 - Most frequent type(s) of formal childcare evidently accessed within the Macclesfield North Schools Planning Area

Schools Planning Area	Most frequent type of formal childcare evidently accessed by responding parents	Second most frequent type of formal childcare evidently accessed by responding parents	Second most frequent type of formal childcare evidently accessed by responding parents
Macclesfield North	After School Club (38%)	Breakfast Club (25%)	Holiday Playscheme (25%)

The type of *informal* childcare responding parents/carers had evidently used for any of the children in their household at some point in 2022, was grandparents (53%) followed in frequency by just me and/or a partner (50%)

- 16% of responding parents from the Macclesfield North Schools Planning Area stated that they were: **accessing formal childcare only**
- 16% of responding parents from the Macclesfield North Schools Planning Area also stated that they were: **accessing informal childcare only**
- 68% of responding parents from the Macclesfield North Schools Planning Area stated that they were: **accessing formal and informal childcare**

Table 14 - Average number of hours (relevant) responding parents stated that they were accessing **formal** childcare for on a typical weekday in 2022 during term-time

Schools Planning Area	Average number of hours on a typical week day formal childcare was being accessed for – by relevant parents, during term time	Most frequent number of hours on a typical week day formal childcare was being accessed for – by relevant parents, during term time
Macclesfield North	6 hours 3 minutes	2

<u>Table 15 - Weekdays which responding parents were evidently most frequently accessing</u> formal childcare during: (a) school term-times and; (b) school holiday-times

Schools Planning Area	Most frequent weekday – during term-times	Most frequent weekday – during holiday times
Macclesfield North	Tuesday	Wednesday

Table 16 - Average monthly amounts that relevant responding parents spent on formal childcare during: (a) term-time and: (b) school holiday-times

Schools Planning Area	Average monthly expenditure on formal childcare – term-time	Average monthly expenditure on formal childcare – holiday-time
Macclesfield North	£231	£362

All responding parents and carers were invited to state any types of *formal* childcare that they would like to access in the near future, which they were not accessing in summer 2022?:

Table 17 - Most free	auent type(s)	) of formal childcare envis	aged for future use

Schools Planning Area	Most frequent type of	Second most frequent	Third most frequent type
	formal childcare evidently	type of formal childcare	of formal childcare
	envisaged will be	evidently envisaged will	evidently envisaged will
	accessed in the future	be accessed in the future	be accessed in the future
Macclesfield North	Holiday Playscheme	After School Club	Breakfast Club

The three most frequent themes and assurances that such relevant parents/carers stated that they would look for if they were to consider accessing formal childcare at some point in the future were – in order of frequency:

- 1. Flexible Hours/Ad Hoc Availability
- 2. For it to be affordable
- 3. Good quality

#### Funded Childcare

11% of responding Macclesfield North Schools Planning Area-resident, parents/carers stated that they had a child aged 2 years. 14% of such parents/carers subsequently stated that they were currently accessing the free entitlement for 2 year olds.

Additionally, 31% of responding parents/carers stated that they had a child aged 3 and/or 4 years and 20% of such parents/carers subsequently stated that they were currently accessing the universal 15 hours free entitlement for 3 and 4 year olds. 50% of such parents/carers subsequently stated that they were currently accessing the extended 30 hours childcare offer, with all of these parents/carers stating that it was either very easy to organise or fairly straightforward to organise – with three exceptions, relevant parent that stating: it was not as easy as I would have liked.

Relevant parents were invited to give further feedback about the free entitlement for 2 year olds, with individual views including:

"It is unfair that everyone can't access this... It should be a scheme that starts as soon as maternity leave ends".

"I think this is means tested? It would be helpful if it was free for everyone, as it is for 3 year olds".

There was no repeated incidence of feedback about the universal 15 hours free entitlement for 3 and 4 year olds.

Relevant parents were invited to give further feedback about the 30 hours childcare offer – and this included:

"It was extremely helpful...and made it easier for myself to return to work".

"We are entitled to this but... in the future. It is going to be a very tight two years".

"It is misleading - we don't get 30 hours for 'free'. We have to pay extra on top of this to our childminder, as it does not cover her fees".

"In my experience, most nurseries have limited and restrictive fully free funded places".

#### Childcare and COVID-19

All Macclesfield North Schools Planning Area-resident parents of pre-school aged children were invited to state whether they had any concerns about their relevant child(ren)'s early development, including their early years education, as a direct result of the COVID-19 pandemic?

15% of relevant parents stated Yes and the most frequent type of concern was (words to the effect): *"setbacks to a child's socialisation"*.

#### Barriers to accessing childcare

All Macclesfield North Schools Planning Area-resident parents were invited to state whether – at some point in time – they had experienced specific barriers to accessing childcare:

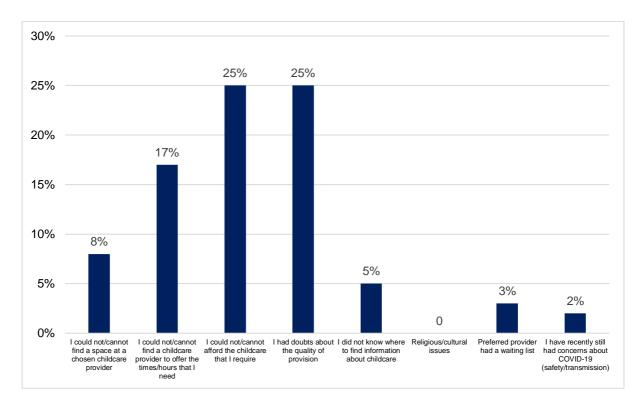


Image H - Incidence of barriers to accessing childcare

#### Childcare and Cheshire East Council

All Macclesfield North Schools Planning Area-resident parents were invited to state whether there was anything that Cheshire East Council should be doing in terms of supporting parents and carers with childcare, in 2022. The most frequent type of feedback was (words to the effect):

Help to ensure that Cheshire East schools continue to maintain their own out of school childcare

The second most frequent type of feedback was (words to the effect):

Ensure that children with additional needs can access childcare that supports transition to school

## OFFICIAL

Finally, all parents were invited to state whether they were aware of the existence of Cheshire East Family Information Service. For those who responded to this question: 23% stated that they were – and 77% stated that they were not, or did not provide a specific response either way.